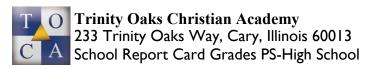
TRINITY OAKS CHRISTIAN ACADEMY

School Report Card 2020

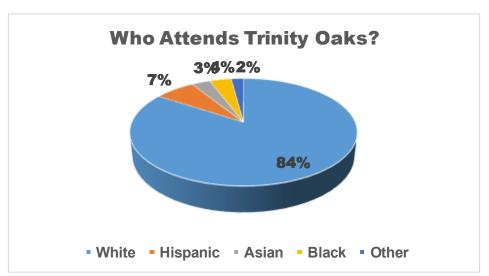
Mission Statement

To partner with the Christian home and church in the training of children, maximizing their potential to lead Christian lives according to biblical standards.



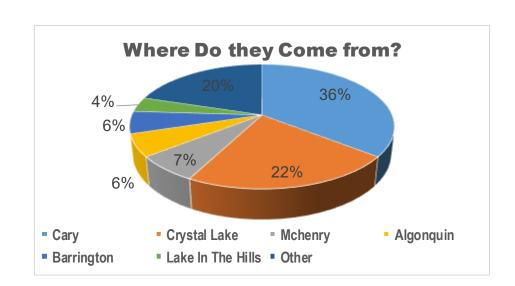
By Student:

Female	86	45%
Male	105	55%
White	161	84%
Hispanic	13	7%
Asian	6	3%
Black	7	4%
Other	4	2%



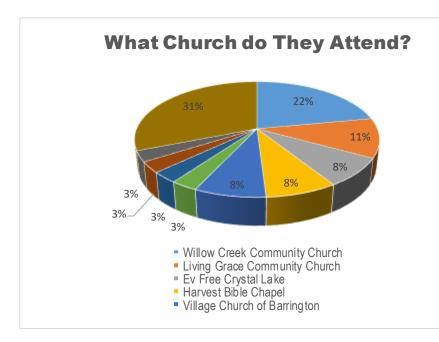
By Family Unit:

Cary	37	36%
Crystal Lake	23	22%
McHenry	7	7%
Algonquin	6	6%
Barrington	6	6%
Lake In The Hills	4	4%
Other	21	20%



By Family Unit:

Willow Creek Community Church	22%
Living Grace Community Church	11%
Ev Free Crystal Lake	8%
Harvest Bible Chapel	8%
Village Church of Barrington	8%
Alpine Chapel	3%
Grace Community Bible Church	3%
Immanuel Lutheran Church Crystal Lake	3%
St. Peter & Paul	3%
Other	31%



INSTRUCTIONAL SETTING

School	PS	PreK	K	1st	2nd	3rd	4th	5th	6th	7th	8th	HS
Year	Avg Size											
2020-21	7	12	25	20	15	18	15	9	14	9	13	34
2019-20	8	21	25	14	21	15	13	16	8	14	14	41
2018-19	18	24	15	21	15	14	15	11	18	13	8	37
2017-18	16	12	20	13	16	15	10	20	13	11	18	27

TIME DEVOTED TO TEACHING CORE SUBJECTS (Minutes Per Week)

Grade Level	1st	2nd	3rd	4th	5th	6th	7th	8th
Bible	110	150	170	200	150	210	210	210
Mathematics	225	200	200	230	200	210	210	210
Science	80	60	100	160	150	210	210	210
Language Arts*	500	545	595	450	480	420	420	420
Social Studies	60	90	100	160	150	210	210	210

^{*} Language Arts includes language, reading, spelling, handwriting, and phonics (grades 1-3)

TEACHER INFORMATION								
# of Teachers (full & part-time)	Average # Years Teaching Experience	Average # Years Experience at TOCA	% of Teachers with Bachelor's Degrees	% of Teachers with Master's & Above				
24	11	6	100%	54%				