

REPORT CARD

2022 - 2023

MISSION STATEMENT

To partner with the Christian home and church in the training of children, maximizing their potential to lead Christian lives according to biblical standards.



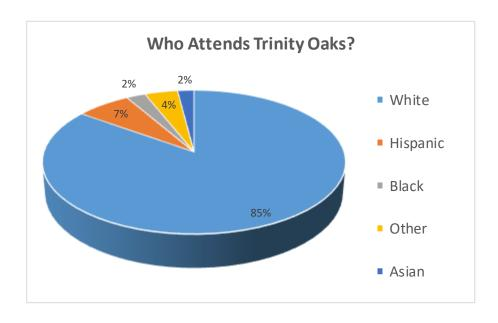
233 TRINITY OAKS WAY | CARY, IL 60013 | 847.462.5971 WWW.TRINITY-OAKS.ORG



School Report Card Grades Preschool - High School

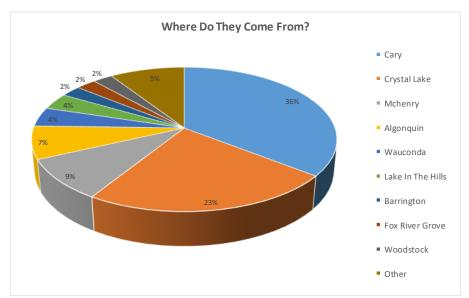
By Student:

Female Male	147 152	49% 51%
White	254	85%
Hispanic	20	7%
Black,	7	2%
Other	12	4%
Asian	6	2%



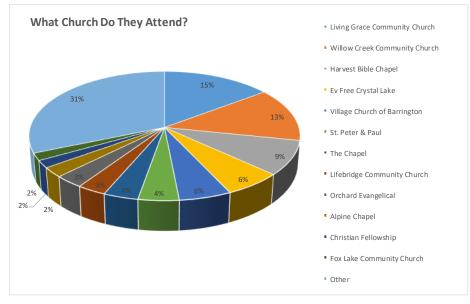
By Family Unit:

Cary	58	36%
Crystal Lake	38	23%
McHenry	15	9%
Algonquin	12	7%
Wauconda	7	4%
Lake In The Hills	6	4%
Barrington	4	2%
Fox River Grove	4	2%
Woodstock	4	2%
Other	15	9%



By Family Unit:

Living Grace Community Church	15%
Willow Creek Community Church	13%
Harvest Bible Chapel	9%
Ev Free Crystal Lake	6%
Village Church of Barrington	6%
St. Peter & Paul	4%
The Chapel	4%
Lifebridge Community Church	3%
Orchard Evangelical	3%
Alpine Chapel	2%
Christian Fellowship	2%
Fox Lake Community Church	2%
Other	31%



INSTRUCTIONAL SETTING

School	PS	PreK	K	1st	2nd	3rd	4th	5th	6th	7th	8th	HS
Year	Avg Size											
2022-23	12	12*	14*	23	15*	14*	24	24	24	21	19	43
2021-22	14	19	23	24	24	21	20	21	14	10	16	35
2020-21	7	12	25	20	15	18	15	9	14	9	13	34
2019-20	8	21	25	14	21	15	13	16	8	14	14	41

^{*}Note: 2 sections for grade K, 2, and 3

TIME DEVOTED TO TEACHING CORE SUBJECTS (Minutes Per Week)

Grade Level	1st	2nd	3rd	4th	5th	6th	7th	8th
Bible	110	150	170	200	150	210	210	210
Mathematics	225	200	200	230	200	210	210	210
Science	80	60	100	160	150	210	210	210
Language Arts*	500	545	595	450	480	420	420	420
Social Studies	60	90	100	160	150	210	210	210

^{*} Language Arts includes language, reading, spelling, handwriting, and phonics (grades 1-3)

TEACHER INFORMATION								
# of Teachers Average # Years Average # Years % of Teachers with % of Teacher (full & part-time) Teaching Experience Experience at TOCA Bachelor's Degrees Master's & Average # Years								
33	14	6	100%	50%				

2021-2022 Terra Nova 3 Achievement Test

The following charts present the overall median percentile scores by each grade level of TOCA students compared to students in the same grade level across the nation. The Total Score provides an overall indication (Reading, Language, and Math) of this group's performance.

